Biology/DNA Scientific Area Committee

Robyn Ragsdale, Ph.D., Chair

Biology/DNA SAC Leadership

Robyn Ragsdale, Ph.D., Chair; Florida Department of Law Enforcement

Carl Sobieralski, Vice Chair; Indiana State Police Laboratory **Deedra Hawk**, Executive Secretary; Wyoming Game and Fish

Department

Kimberly Frazier, Wildlife, Chair; Wyoming Game and Fish Department Wildlife Forensic and Fish Health Laboratory

Kimberly Murga, Biological Methods, Chair, Las Vegas Metropolitan Police Department

Beth Ordeman, Biological Data Interpretation and Reporting, Chair; Pinellas County Forensic Laboratory

Biology/DNA SAC Membership and Liaisons

Jason Byrd, Ph.D., University of Florida

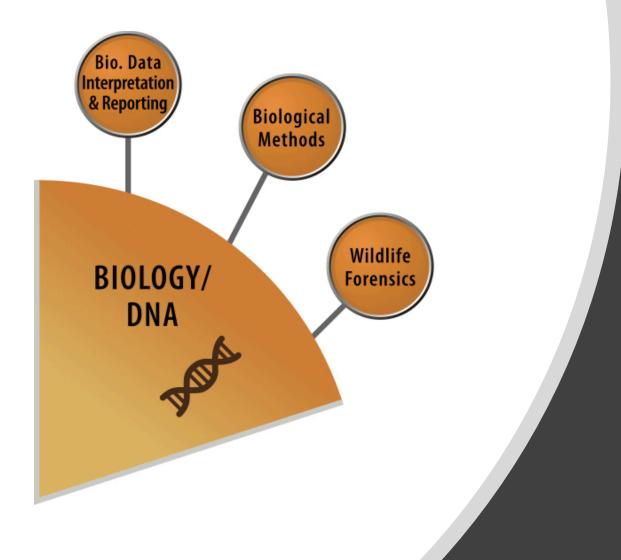
Thomas Callaghan, Ph.D., Federal Bureau of Investigation
Robin Cotton, Ph.D., Boston University

Phillip Danielson, Ph.D., University of DenverSimone Gittelson, Ph.D., University of Technology – SydneyBruce Weir, Ph.D., University of Washington

Ex-Officios - Erin Morris, Ph.D., Behavioral Sciences Research Analyst, Los Angeles County Public Defender (HFC)

Jennifer Friedman, Deputy Public Defender, Los Angeles County, California (LRC)

Timothy Kupferschmid, Chief of Laboratories, New York City Office of Chief Medical Examiner (QIC)



The Biology Scientific Area Committee provides strategic direction within the Biology Discipline, serves as a platform to integrate similar standards activities across multiple forensic science disciplines, and manages the activities of the following subcommittees:

Biological Methods

Biological Data
Interpretation and Reporting

Wildlife Forensics

SAC Activities

Biology SAC members work closely with the SC and TGs in identifying needed standards, development of new standards, as well as identifying research needs for the forensic biology community. Additionally, they are available to help with implementation of OSAC Registry Standards in your laboratory.

The Biology SAC works closely with SWGDAM to ensure our efforts are complemented.

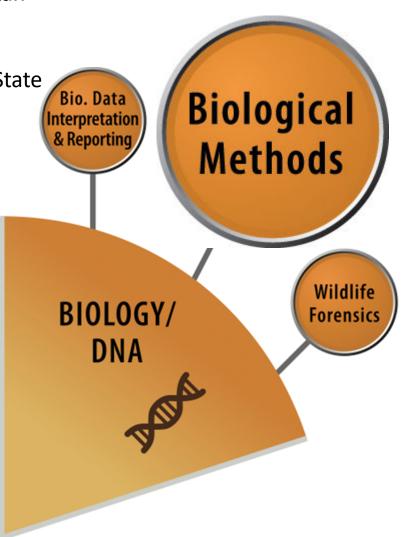
Kimberly Murga, Subcommittee Chair, Las Vegas Metropolitan Police Department

Margaret Sanger, Ph.D., Subcommittee Vice Chair, Retired

Jason Befus, Subcommittee Executive Secretary, Maryland State

Police Forensic Sciences Division

Roadmaps



DNA Training Task Group

Validation Task Group

Contamination Task Group

Serology and Y-STR Task Group

Sequencing: Massively Parallel Sequencing/Next Generation Sequencing Task Group

Familial Searching Task Group

DNA Training Task Group

Standard for Forensic DNA Analysis Training Programs

Standards for Training of Forensic DNA Isolation and Purification Methods

Standards for Training of Forensic DNA Quantification Methods

Standards for Training of Forensic STR Typing Methods using PCR Amplification, DNA Separation, and Allele Detection

Standard for Training in Forensic DNA Amplification Methods for Capillary Electrophoresis Sequencing

Standard for Training in Forensic DNA Sequencing using Capillary Electrophoresis

Standard for Training in Forensic Human Mitochondrial DNA Interpretation

Technical Report for a Sample Training Plan for Forensic DNA Laboratories

Validation Task Group

Standard for Internal Validation of Forensic DNA Analysis Methods

Standard for Internal Validation of Human STR Profiling on CE Platforms

Best Practice Recommendations for Internal Validation of Human Short Tandem Repeat Profiling on Capillary Electrophoresis Platforms

Standards for the Internal Validation of Human DNA Quantification

Best Practice Recommendations for Internal Validation of Human DNA Quantitation

Standards for Internal Validation of DNA Extraction Methods Best Practice Recommendations for Internal Validation of DNA Extraction Methods

Standards for Internal Validation of Automated Platforms

Best Practice Recommendations for Internal Validation of Automated Platforms

Serology and Y-STR Task Group

Standards for the Developmental and Internal Validation of Forensic Serological Methods

Standards for the Analytical Procedures and Report
Writing of Serological Methods

Standard for Training in Serological Methods

Document for Report Wording for Male Screening Results

Best Practice Recommendations for Reporting and Results of Serological Examinations

Best Practice Recommendations for Efficient Sex Assault Kit Processing

Contamination Task Group

Forensic Laboratory Standards for Prevention, Monitoring, and Mitigation of DNA Contamination

Sequencing: Massively Parallel Sequencing/Next Generation Sequencing Task Group

Training Standards for Sequencing:
Massively Parallel Sequencing/Next
Generation Sequencing

Internal Validation Standards for Sequencing: Massively Parallel Sequencing/Next Generation Sequencing

Familial Searching Task Group

Standard for Familial DNA Searching

TRAINING

- Standard for Training in Forensic Human Mitochondrial DNA Interpretation
- Technical Report for a Sample Training Plan for Forensic DNA Laboratories

SEROLOGY AND Y-STRs

- Document for Report Wording for Male Screening Results
- Best Practice Recommendations for Reporting and Results of Serological Examinations
- Best Practice Recommendations for Efficient Sex Assault Kit Processing

VALIDATION

- Standards for the Internal Validation of Human DNA Quantification
- Best Practice Recommendations for Internal Validation of Human DNA Quantitation
- Standards for Internal Validation of DNA Extraction Methods
- Best Practice Recommendations for Internal Validation of DNA Extraction Methods
- Standards for Internal Validation of Automated Platforms
- Best Practice Recommendations for Internal Validation of Automated Platforms

SEQUENCING: MASSIVELY PARALLEL SEQUENCING/NEXT GENERATION SEQUENCING

- Training Standards for Sequencing: Massively Parallel Sequencing/Next Generation Sequencing
- Internal Validation Standards for Sequencing:
 Massively Parallel Sequencing/Next Generation
 Sequencing

FAMILIAL SEARCHING

Standard for Familial DNA Searching

Standards in Process – at ASB

TRAINING

- Standard for Forensic DNA Analysis Training Programs
- Standards for Training of Forensic DNA Isolation and Purification Methods
- Standards for Training of Forensic DNA Quantification
 Methods
- Standards for Training of Forensic STR Typing Methods using PCR Amplification, DNA Separation, and Allele Detection
- Standard for Training in Forensic DNA Amplification
 Methods for Capillary Electrophoresis Sequencing
- Standard for Training in Forensic DNA Sequencing using Capillary Electrophoresis

Standards in Process – at ASB

VALIDATION

- Standard for Internal Validation of Forensic DNA Analysis Methods
- Standard for Internal Validation of Human STR Profiling on CE Platforms
- Best Practice Recommendations for Internal Validation of Human Short Tandem Repeat Profiling on Capillary Electrophoresis Platforms

CONTAMINATION PREVENTION

Forensic Laboratory Standards for Prevention,
 Monitoring, and Mitigation of DNA Contamination

Standards in Process – at ASB

SEROLOGY

- Standards for the Developmental and Internal Validation of Forensic Serological Methods
- Standards for the Analytical Procedures and Report Writing of Serological Methods
- Standard for Training in Serological Methods



Standards on the Registry

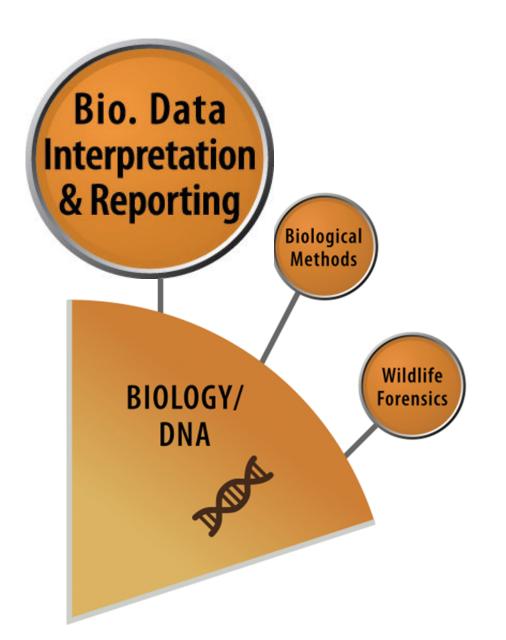
Coming in 2019: Standard for Forensic DNA Analysis Training Programs

Beth Ordeman, Subcommittee Chair, Pinellas County Forensic Laboratory

Mechthild Prinz, Ph.D., Subcommittee Vice Chair, John Jay College of Criminal Justice, City University of New York

Catherine Grgicak, Ph.D., Executive Secretary, Rutgers University

Roadmaps



Data Analysis

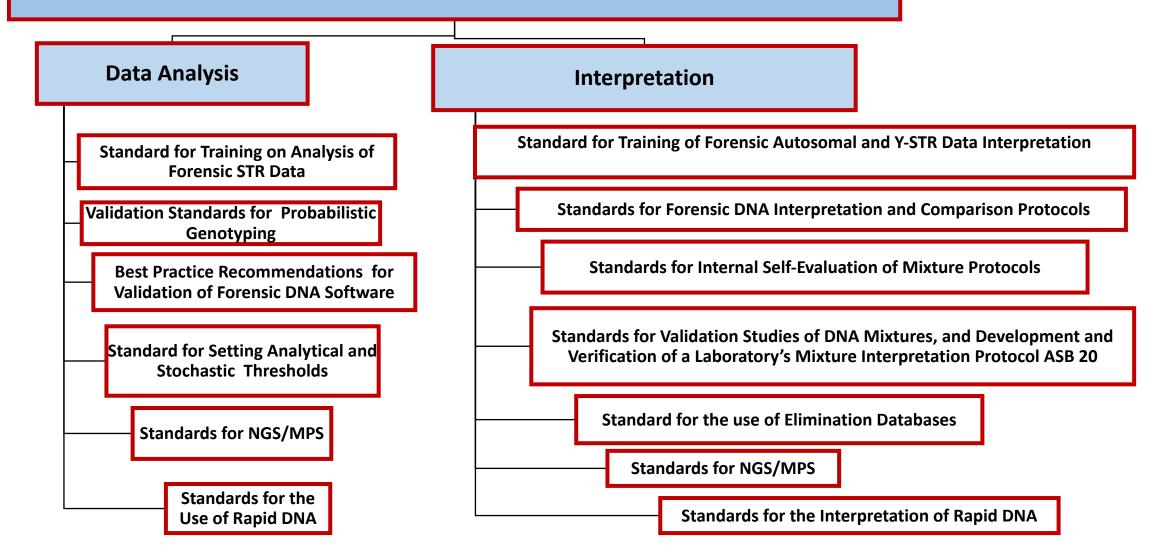
Report Writing/Review

Interpretation

CODIS

Statistical Analysis

Testimony



Statistical Analysis

Standard for Training in the use of Statistics in Interpretation of Forensic DNA Evidence Training Standard

Standard for Statistical Interpretation of Autosomal STRs

Standard for Assigning Propositions for Likelihood Ratios

Report Writing/Review

Standard for Training of Forensic DNA Reporting and Review

Standard for Reporting Conclusions

Standard for Reporting of Contamination and Failed Controls

CODIS Testimony Standard for Training of Standard for Training on CODIS Testimony for Forensic Biology Standard(s) related to Best Practices for DNA Rapid DNA Testimony

DATA ANALYSIS

- Standard for Training on Analysis of Forensic STR Data
- Standard for Setting Analytical and Stochastic Thresholds
- Standards for NGS/MPS and Rapid DNA

INTERPRETATION

- Standard for Training of Forensic Autosomal and Y-STR Data Interpretation
- Standard for the Use of Elimination Databases
- Standards for NGS/MPS and Rapid DNA

STATISTICAL ANALYSIS

- Standard for Training in the Use of Statistics in Interpretation of Forensic DNA Evidence
- Standard for Statistical Interpretation of Autosomal STRs
- Standards for NGS/MPS and Rapid DNA

REPORT WRITING/REVIEW

- Standard for Training of Forensic DNA Reporting and Review
- Standard for Reporting Conclusions
- Standard for the Reporting of Contamination and Failed Controls
- Standards for NGS/MPS and Rapid DNA

CODIS

- Standard for Training of CODIS
- Standards for NGS/MPS and Rapid DNA

Testimony

- Standard for Training on Testimony for Forensic Biology
- Best Practices for DNA Testimony
- Standards for NGS/MPS and Rapid DNA

Standards in Process – at ASB

- Assigning Propositions for Likelihood Ratios
- Best Practice Recommendations for Validation of Forensic DNA Software
- Standards for Forensic DNA Interpretation and Comparison Protocols
- Validation Standards for Probabilistic Genotyping Systems
- Standards for Internal Self-Evaluation of Mixture Protocols



ASB Published Standards Going Through the OSAC Registry Process

ANSI/ASB Standard 020, Standard for Validation Studies of DNA Mixtures, and Development and Verification of a Laboratory's Mixture Interpretation Protocol, First Edition, 2018

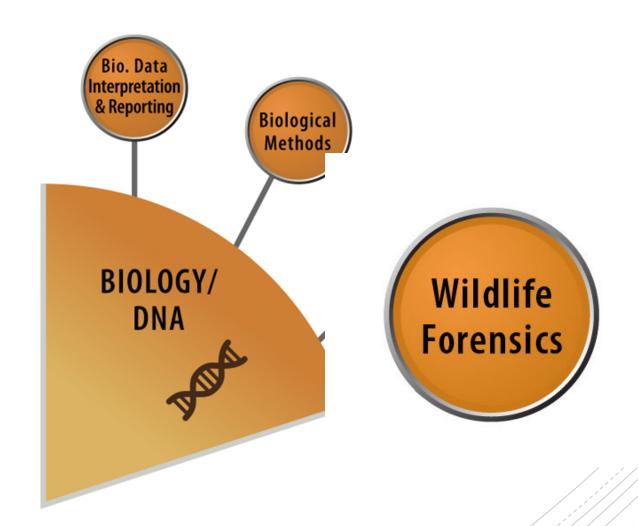
This standard sets forth the requirements for the design and evaluation of internal validation studies for mixed DNA samples and the development of appropriate interpretation protocols for mixtures based on the validation studies performed. This standard includes a requirement that the laboratory verify and document that the mixture interpretation protocols developed from the completed validation studies generate reliable and consistent interpretations and conclusions for the types of mixed DNA samples typically encountered by the laboratory. This standard applies to any type of DNA testing technology and methodology used, including but not limited to, STR testing, DNA sequencing, SNP testing, haplotype testing, traditional and rapid protocols, etc., where mixtures of DNA may be encountered, analyzed and interpreted.

Kimberly Frazier, Subcommittee Chair, Wyoming Game and Fish Department Wildlife Forensic and Fish Health Laboratory

R. Christopher O'Brien, Ph.D., Subcommittee Vice Chair, University of New Haven

Mary Burnham-Curtis, Ph.D., Subcommittee Executive Secretary, U.S. Fish and Wildlife Service, Office of Law Enforcement

Roadmaps



Wildlife Forensic Genetics and Morphology

Training

General Standards

Validation

Report Writing

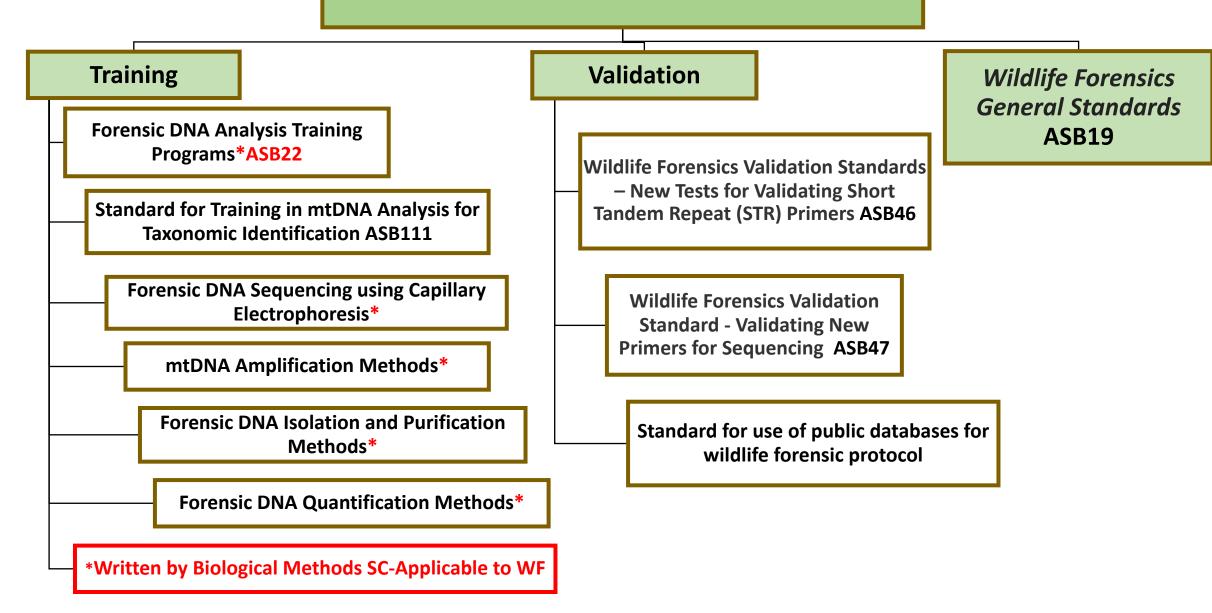
Methods – Taxonomic Identification

Maintenance of Reference Collections

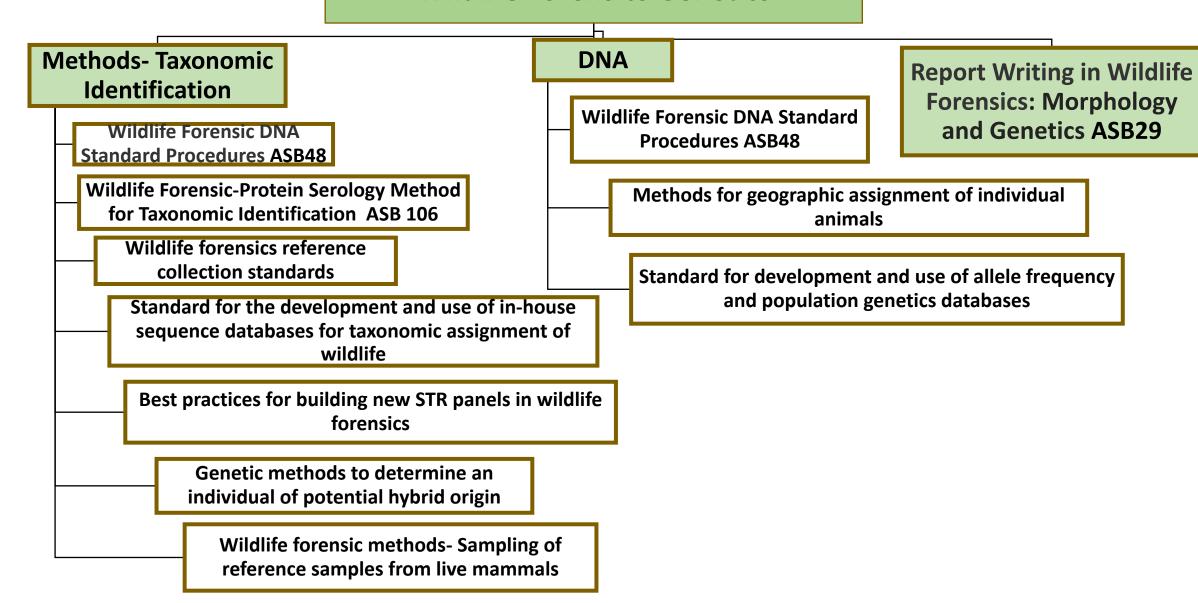
DNA

Methods

Wildlife Forensics Genetics



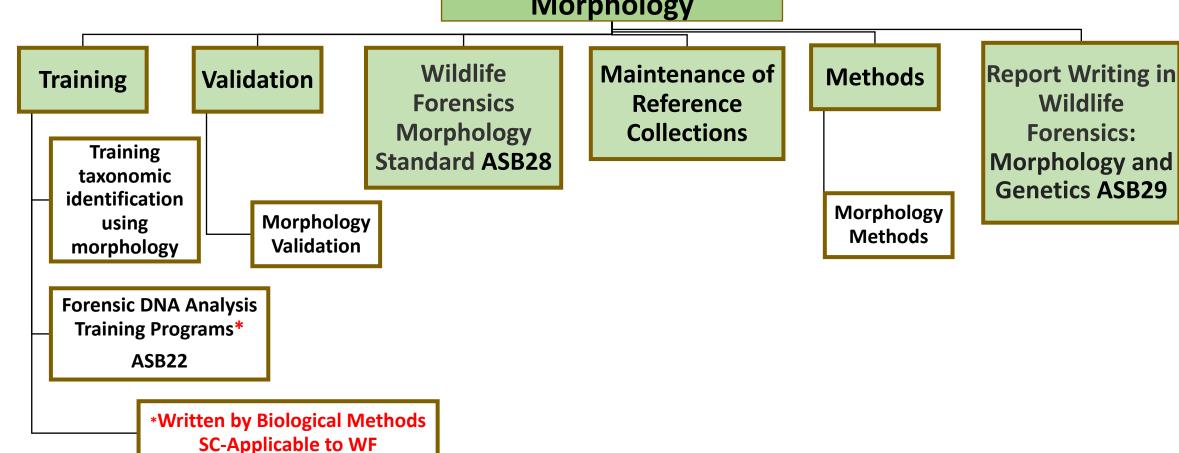
Wildlife Forensics Genetics



Wildlife Forensics Morphology

Wildlife

Forensics:





ASB Published Standards Going Through the OSAC Registry Process

ANSI/ASB Standard 019, Wildlife Forensics General Standards, First Edition, 2019

This document provides minimum standards and recommendations for practicing wildlife forensic analysts. This document covers good laboratory practices, evidence handling, and training as well as considerations of taxonomy and reference collections that are specific to wildlife forensic science.

ANSI/ASB Standard 028, Wildlife Forensics Morphology Standards, First Edition, 2019

This document provides minimum standards for wildlife forensic analysts in the sub discipline of morphology.

ANSI/ASB Standard 029, Report Writing in Wildlife Forensics: Morphology and Genetics, First Edition, 2019

This document describes the information to be provided in formal written reports of wildlife forensic examinations for use in legal proceedings. Requirements for both genetic and morphological examination reports are covered. Forensic reports serve a variety of audiences, and must provide a clear and concise summary of methods, results, and limitations.



ASB Published Standards Going Through the OSAC Registry Process

ANSI/ASB Standard 046, Wildlife Forensics Validation Standards—STR Analysis, First Edition, 2019

This document provides minimum standards and recommendations for validating new nuclear STR (short tandem repeat) markers for use in wildlife forensic DNA laboratories where the STR genotyping method has already been validated.

ANSI/ASB Standard 047, Wildlife Forensics Validation Standard—Validating
New Primers for Sequencing, First Edition, 2019

This document provides minimum requirements and recommendations for validating new primers for mitochondrial haplotyping and/or taxonomic identification via sequencing in wildlife forensic DNA laboratories where the sequencing (Sanger) method has already been validated.

ANSI/ASB Standard 048, Wildlife Forensic DNA Standard Procedures, First Edition, 2019

This document provides minimum requirements for forensic DNA analysis of wildlife evidence including general laboratory practice, DNA extraction and amplification, analysis and interpretation, statistical support, sequencing, mitochondrial DNA haplotyping, taxonomic identification, STRs and data analysis.

Research Needs

Biological Methods:

 To Improve the Analysis of Serological Evidence: ID of Body Fluid

Research Needs

Biological Data Interpretation & Reporting:

- Assessment of Specific Classes of Evidence
 Types to Determine the Necessity to Quantify
 DNA Before Amplification of Human Autosomal
 STR Loci
- Characterizing, Designing and Constructing Integrated DNA Mixture Interpretation Solutions
- Proficiency Testing for Complex Data
 Interpretation and Biostatistical Evaluations

Research Needs

Wildlife Forensics:

- Development of New Technologies for Discovery and Characterization of Forensically Useful Markers of Relevant Species' Biogeography
- Validate STR/SNP Panels for Species of Forensic Interest Using the OSAC DNA Validation Standards
- Develop STR/SNP Panels (Including Any Necessary Allelic Ladders and Databases) for Current Species of Forensic Interest

Kimberly Murga, Biological Methods Subcommittee Chair, Las Vegas Metropolitan Police Department K10140M@LVMPD.com
Beth Ordeman, Biological Data Interpretation and Reporting Subcommittee Chair, Pinellas County Forensic Laboratory bordeman@co.pinellas.fl.us
Kimberly Frazier, Wildlife Subcommittee Chair, Wyoming Game and Fish Department kim.frazier@wyo.gov
Robyn Ragsdale, Ph.D., Biology Chair; Florida Department of Law Enforcement <u>robynragsdale@fdle.state.fl.us</u>
ttps://www.pist.gov/topics/organization_scientific_area_committees_forensis_science
ttps://www.nist.gov/topics/organization-scientific-area-committees-forensic-science

Thank you